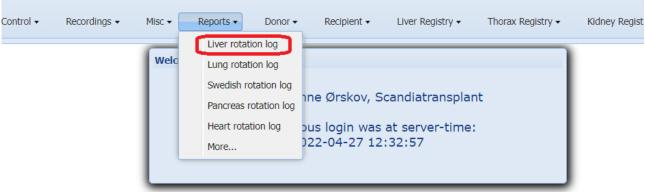
User manual Liver, lung and heart rotation log

(Liver used as an example)

1. Enter the rotation log

Enter the 'Liver rotation log' menu.

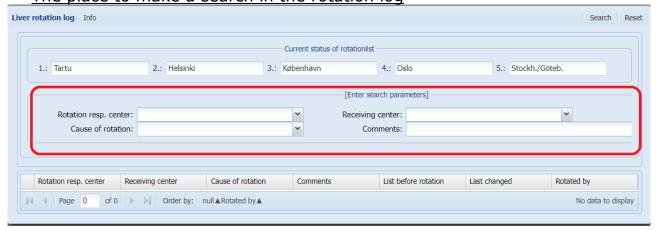


When you enter the 'liver rotation log' you will find:

- The current status



- The place to make a search in the rotation log

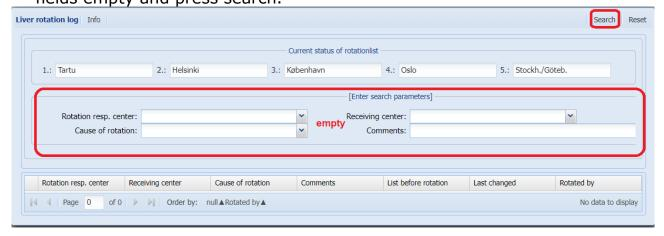


2. Search in the rotation log

All rotations

All the fields in the search screen are optional.

If you wish to see all rotations done on the current rotation list, you leave all fields empty and press search.



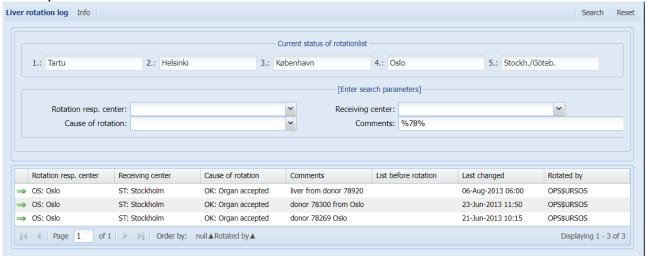
Selected rotations

If you wish to look at a specific set of data you can enter 1 to 4 of the optional search parameters

Example 1



Example 2



3. View details on rotation

Click on the specific rotation you wish to view detailed information on

